# **NCERT Solutions for Class 7 Science Chapter 2**

# **Nutrition in Animals Class 7**

Chapter 2 Nutrition in Animals Exercise Solutions

Exercise: Solutions of Questions on Page Number: 20 Q1:
Fill in the blanks:
(a) The main steps of nutrition in humans are,,, and(b)
The largest gland in the human body is
(c) The stomach releases hydrochloric acid and juices which act on food.
(d) The inner wall of the small intestine has many finger-like outgrowths called
(e) Amoeba digests its food in the
Answer:
(a) The main steps of nutrition in humans are <u>ingestion</u> , <u>digestion</u> , <u>absorption</u> , <u>assimilation</u> and <u>egestion</u> .
(b) The largest gland in the human body is <u>liver</u> .
(c) The stomach releases hydrochloric acid and <u>digestive</u> juices which act on food.
(d) The inner wall of the small intestine has many finger-like outgrowths called <u>villi</u> .
(e) Amoeba digests its food in the <u>food vacuole</u> .
Q2 : Mark 'T' if the statement is true and 'F' if it is false:
(a) Digestion of starch starts in the stomach. (T/F)
(b) The tongue helps in mixing food with saliva. (T/F)
(c) The gall bladder temporarily stores bile. (T/F)
(d) The ruminants bring back swallowed grass into their mouth and chew it for some time. (T/F)
Answer:
(a) Digestion of starch starts in the stomach. (F)
(b) The tongue helps in mixing food with saliva. (T)
(c) The gall bladder temporarily stores bile. (T)
(d) The ruminants bring back swallowed grass into their mouth and chew it for some time. (T)
Q3:
Tick ( â^š) mark the correct answer in each of the following:
(a) Fat is completely digested in the
(i) stomach
(ii) mouth (iii) small intestine

www.ncrtsolutions.in

- (iv) large intestine
- (b) Water from the undigested food is absorbed mainly in the
- (i) stomach
- (ii) food pipe
- (iii) small intestine
- (iv) large intestine

#### Answer:

- (a) Fat is completely digested in the
- (i) stomach
- (ii) mouth
- (iii) small intestine âîš
- (iv) large intestine
- (b) Water from the undigested food is absorbed mainly in the
- (i) stomach
- (ii) food pipe
- (iii) small intestine (iv) large intestine âîš

## Q4:

Match the items of Column I with those given in Column II:

Column I	Column II
Food components	Product(s) of

digestion

Carbohydrates Fatty acids and

glycerol

Proteins Sugar

Fats Amino acids

# Answer:

Column II Column II

Food components Product(s) of

digestion

Carbohydrates Sugar

Proteins Amino acids

Fats Fatty acids and

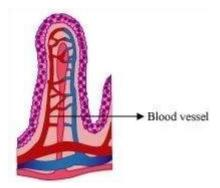
glycerol

## Q5:

What are villi? What is their location and function?

#### Answer:

Villi are tiny finger-like projections originating from the walls of the small intestine. They increase the surface area for absorption of the digested food. The blood vessels present inside the villi can absorb the nutrients from the digested food.



#### Structure of a villus

#### Q6:

Where is the bile produced? Which component of the food does it help to digest?

## Answer:

Liversecretes the bile juice which is stored in the gall bladder. Bile plays an important role in the digestion of fats.

## Q7:

Name the type of carbohydrate that can be digested by ruminants but not by humans. Give the reason also.

#### Answer:

Cellulose is a type of carbohydrate that can be digested by ruminants and not by humans. Ruminants have a large sac-like structure between small and large intestine where the food containing cellulose is digested by the action of certain bacteria. On the other hand, humans cannot digest cellulose, as the cellulose digesting enzymes are absent in them.

#### Q8 :

Why do we get instant energy from glucose?

#### Answer:

Glucose is a simple sugar. Carbohydrates, when consumed, have to be digested into glucose. As glucose can be easily absorbed in blood, it provides energy to the body. Hence, when glucose is directly taken, it does not have to be digested and thus acts as an instant source of energy.

#### Q9:

Which part of the digestive canal is involved in:

www.ncrtsolutions.in

(i) absorption of food (ii) chewing of food
(iii) killing of bacteria
(iv) complete digestion of food
(v) formation of faeces
Answer:
(i) absorption of food <u>small intestine</u>
(ii) chewing of food <u>buccal cavity</u>
(iii) killing of bacteria <u>stomach</u>
(iv) complete digestion of food <u>small intestine</u>
(v) formation of faeces <u>large intestine</u>
Q10:

# Answer:

Similarity between nutrition in Amoeba and human beings:

Write one similarity and one difference between the nutrition in Amoeba and human beings.

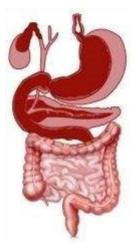
Both *Amoeba* and humans require energy for the growth and maintenance of their bodies. This energy is derived from the food that they eat. The food that they consume is always in a complex form and is therefore broken down into simpler forms by the process of digestion. Hence, both these organisms are heterotrophs.

Differences between nutrition in Amoeba and human beings:

	Digestion in Humans Di	ges	tion	in Amoeba
` ′	Humans have a mouth and a complex (i) system. absent in <i>Amoeba</i> .	M	outh	and digestive system are digestive
	Digestive juices are secreted in the buccal cavity, stomach, and small intestine.	fo	,	) Digestive juices are secreted in acuole.
	Digestion of carbohydrates, proteins, and for separate regions. digested in the food vacu			All the food components are starts

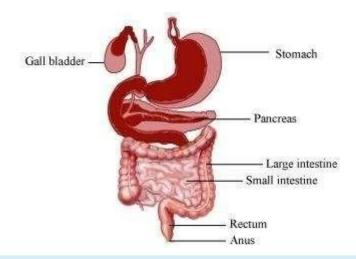
## Q11:

Label the following figure of the digestive system.



A part of human digestive system

## Answer:



#### Q12

Can we survive only on raw, leafy vegetables/grass? Discuss.

# Answer:

No. Humans cannot survive only on raw, leafy vegetables, or grass. It is because the grass is rich in cellulose, which is a type of carbohydrate that humans are not able to digest due to the absence of cellulose-digesting enzymes.